# Ismayil J. Sadigov

DOI: 10.25045/jpit.v09.i1.05

Institute of Information Technology ANAS, Baku, Azerbaijan ismayil.sadigov@gmail.com

# MODIFIED FLESCH FORMULA FOR EVALUATING THE COMPLEXITY OF TEXTS IN AZERBAIJANI LANGUAGE

The article touches upon the issue of applying the Flesch reading ease formula for texts in English to texts in Azerbaijani language. To solve this problem, it describes a technique for adjusting the coefficients in a formula corresponding to parameters, such as the average sentence length in words and the average word length in syllables. Based on this methodology, identical texts in English and Azerbaijani languages (samples of works of art, academic (scientific) texts, individual sentences and their verbatim translations) are studied and, as a result, the coefficients of the Flesch formula for texts in Azerbaijani language are adjusted.

Keywords: text complexity, readability formulas, Flesch reading ease formula.

# Introduction

Scientific research on the complexity of texts began in the late 19th century in the United States. In fact, the prominent Azerbaijani mentor Abbasgulu Agha Bakikhanov focused on this issue in the first half of the same century. In 1836, in his pedagogical work titled "Kitabi-Nasihat" (Teaching) he was complaining about the complexity of the language of the textbooks about education and training: "*I have not seen a textbook written in easy language. Available books are so hard and complicated that children and even teachers themselves do not understand them; and sometimes the sentences are too long to master and understand"*[1, 2].

Apparently, A.Bakikhanov associated the complexity of the texts with too long sentences and a large number of complicated words. Remarkably, in the 1920s, researchers in the United States have found ways to predict the complexity of the text using the difficulty of words and the length of sentences [3].

# 1. The concept of "readability"

The term "*readability*" is used to indicate the degree of complexity of the text and its degree of perception. The word "readability" is translated into Russian as "*читабельность*" and into Turkish as "*okunabilirlik*", whereas in the "English-Azerbaijani Dictionary" written by O.Turksevar-Musayev (Baku: "Qismet" publishing house, 2003, p. 1696), it is interpreted into Azerbaijani as "*easily readable*" and "*easy to read*". Unquestionably, none of these translations can be used as a term. However, the texts with the featured characteristics are more precise in the expression "*readability*", which will be hereafter used in this article.

What is readability? Readability makes some texts more readable than others. This concept is often confused with the concept of "*legibility*", which is related to the line, font, and textual layout. The Readability does not mean "*readable*", as it is related to the content of the text and is used in the meanings of "*interesting to read*" [2].

George Klare defines readability as "understandable, easily understood, or understood due to the writing style" [4]. This definition does not focus on the textual content, logical sequences and structure, but on the writing style. Gretchen Hargis and his colleagues at IBM also agree with the definition of "readability of words and sentences" i.e., readability is a sign of the clarity of the text [5].

SMOG readability formula developer G. Harry McLaughlin describes readability as "the extent, to which a certain text material is credible and convincing for a given class of people" [6]. This definition particularly emphasizes the relationship between the text and the class of readers with known characteristics such as readability, basic knowledge, and motivation.

Perhaps, *Edgar Dale* and *Jeanne Chall* offer the most comprehensive definition of readability: "readability" is the totality of all elements (including all interactions) that affect the success of the

group of readers in the given section of the printed material. Success is the rate of the readers to understand the text, read it at an optimum speed, and consider it to be interesting" [7].

# 2. Readability formulas

Many mathematical models are built to evaluate readability, many of which are based on mathematical formulas. These *readability formulas* are also expressed as *readability tests* and *readability metrics* in scientific literature.

Readability formulas are mathematical formulas simply derived from regression analysis. This procedure finds the equation that expresses the relationship between the two variables. Thus, one of these variables shows the size of the complexity that people experience when reading the given text, while the other denotes the measure of the linguistic characteristics of that text [6].

It should be noted that from 1920 to 1980, more than 200 readability formulas were developed for English texts, nonetheless, not all of them were successful. The following formulas are widely used [8]:

- Flesch Reading Ease Formula;
- Flesch -Kincaid Grade Level Formula;
- Fry Readability Formula;
- Gannning Fog Index;
- Dale-Chall Readability Formula;
- SMOG formula;
- Spache Readability Formula;
- Powers-Sumner-Kearl Readability Formula;
- FORCAST formula.

Note that the readability formulas are not the only quality indicator for the perception of text. The perception of text and understanding the material is affected by the structure of the sentences, the number of words per page, the presence of illustrations, cross references, the number of new words per page, the number of abstract words, and so forth. The readability assessment formulas do not evaluate the subtlety of the author's style, however they distinguish a simple clear text from a hard one.

# 3. Key variables used for readability evaluation

What are the characteristics of the text that affect its complexity? In other words, what factors should be considered to evaluate the complexity of the text?

The principle of identifying the complexity factors is simple: some simple texts and some other texts composed of several texts are given. These texts are compared to individual indicators, such as logical structure, topic, length of sentences, and other parameters. If the characteristic value changes from easy texts to hard ones, this characteristic is one of the complexity factors of the text. For example, comparison of simple and hard texts shows that the hard texts contain more unknown words and long sentences. Hence, the familiarity of words and the length of sentences depend on the complexity of the text [2].

Overall, researchers define 17 parameters affecting the complexity of the text most (Table 1) [2, 3].

# Parameters affecting the complexity of the text

N⁰	Names of Parameters
1.	Average sentence length in words
2.	Percentage of "easy" words
3.	Number of words not known to 90% of sixth-grade students
4.	Number of "easy" words
5.	Number of different "hard" words
6.	Minimum syllabic sentence length
7.	Number of explicit sentences
8.	Number of first, second, and third-person pronouns
9.	Maximum syllabic sentence length
10.	Average sentence length in syllables
11.	Percentage of monosyllables
12.	Number of sentences per paragraph
13.	Percentage of different words not known to 90% of sixth-grade students
14.	Number of simple sentences
15.	Percentage of different words
16.	Percentage of polysyllables
17.	Number of prepositional phrases

Undoubtedly, other necessary indicators are also available for calculating some of these 17 factors (Table 2).

Table 2

Other variables used for readability formulas

N⁰	Names of Parameters					
1.	Number of sentences in the text					
2.	Number of words in the text					
3.	Number of "long" words in the text					
4.	Number of monosyllabic words in the text					
5.	Number of syllables					
6.	Number of symbols in words of the text					
7.	Number of symbols in the text					
8.	Percentage of hard (difficult) sentences					
9.	Average word length in syllables					
10.	Average word length in symbols					

# 4. Flesch readability formula

Each language has its own syntax, i.e. word and sentence structure. In other words, the values of these parameters are not the same for different languages. Thus, for example, the average length of words in English is shorter than in Azerbaijani or Russian. Moreover, the number of syllables in different languages is calculated differently: in most languages, the number of syllables is determined by the number of vowels, while in some languages it depends on the pronunciation. For example, the English word "analyze" consists of three syllables, while the word "analyses" of four syllables. Therefore, applying the readability formula developed for the texts of a language to another text in different language can generate incorrect results. More precisely, for the application of the readability formula, which is developed in accordance with the English syntax, to the texts in the Azerbaijani, the coefficients of this formula should be modified.

In this article, one of these formulas, namely the Flesch readability formula is adapted for the Azerbaijani texts.

*Flesch Reading Ease Formula* uses two variables - sentence length in the text and the number of syllables of the word:

 $K = 206.835 - (1.015 \times S) - (84.6 \times W), \tag{1}$ 

Table 3

where K is an indicator of the complexity (readability) of the text, S - average sentence length (correlation of the number of words to the number of sentences), and W - average number of syllables in the word (correlation of the number of syllables to the number of words).

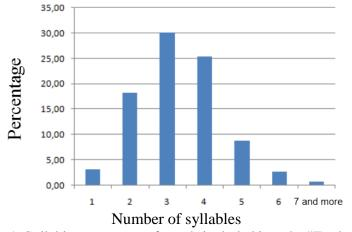
For the easy application of the formula, this article offers the following method: 100 words are taken from any text; the average length of the sentences in the middle, and the average number of words out of these hundred words are calculated. The value of the readability may vary within 100 (very easy text) and 0 (very hard text) (Table 3).

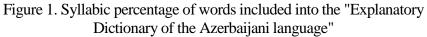
Flesch readability values							
Readability values (K)	Description						
0 - 29	very difficult						
30 - 49	difficult						
50 - 59	fairly difficult						
60 - 69	standard						
70 - 79	fairly easy						
80 - 89	easy						
90-100	verv easy						

Theoretically, the value of readability can be beyond the specified range. Thus, the highest readability score (easiest text) can be about 120: for example, each sentence of such text consists of two monosyllabic words. The readability score does not have a theoretically low limit (the lowest value), since it can be reduced to a minimum by adding arbitrary number of multisyllabic words to the text.

It should be emphasized that this formula was obtained for experimental texts in English. However, unlike English, the Azerbaijani is an agglutinative language from the morphological point of view, and the average sentence length is less than that of the English, while the average word count is more. Thus, sometimes a word in the Azerbaijani is expressed through several words in English as a sentence; for example: "Evdəydim." ("I was at home"). Therefore, to apply the formula (1) to the Azerbaijani texts, the coefficients in this formula should be corrected.

According to the statistics of the words included into the "Explanatory Dictionary of the Azerbaijani language" [6], the average words length is about 3 syllables: 3.18% - mono-syllabic, 18.29% - disyllabic, 30.19% - trisyllabic, 25.38% - four-syllable, 8.77% - five-syllable, 2.68% six-syllable and 0.73% seven and more syllabic words (Figure 1).





The value of the readability based on formula (1) is calculated for different values of the average sentence length and the average word length (Table 4).

Table 4

Dependence of the readability coefficient in Flesch formula on the number of words and syllables

			Num	nber of wo	ords in a s	sentence (	<i>S</i> )		
		4	5	6	7	8	9	10	11
	2.1	25	24	23	22	21	20	19	18
	2.2	17	16	15	14	13	12	11	10
2	2.3	8	7	6	5	4	3	2	1
s (W)	2.4	0	-1	-2	-3	-4	-5	-6	-7
syllables	2.5	-9	-10	-11	-12	-13	-14	-15	-16
ylla	2.6	-17	-18	-19	-20	-21	-22	-23	-24
of sy	2.7	-26	-27	-28	-29	-30	-31	-32	-33
	2.8	-34	-35	-36	-37	-38	-39	-40	-41
Number	2.9	-43	-44	-45	-46	-47	-48	-49	-50
Nu	3	-51	-52	-53	-54	-55	-56	-57	-58

As seen from the table, the value of the readability coefficient (K) in Flesch formula is negative when the average syllable length is more than 2.3. In other words, the Flesch readability formula is not applicable for the Azerbaijani texts. To solve this problem, as mentioned above, the correlations in this formula should be corrected. In this regard, the average word lengths in Azerbaijani and English are first compared.

According to the research [8], the average length of 4,1977 English words in English-Russian dictionary edited by V.M.Muller is 2,977. "Explanatory Dictionary of Azerbaijani Language" [10] covering more than 48,000 words is used to calculate the average length of the Azerbaijani words.

Special software is developed to calculate the quantitative characteristics of the Azerbaijani texts (words). "Text analysis" software works with .doc or .docx files (figure 2). The results are shown in Table 5.

Mətn Analizi v.2.0				
QOCA VƏ DƏNİZ	Abzasların sayı			bir : 351 🔺
Qoca ikiavarlı, balaca qayıqda Qolfstrimdə təkbaşına balıq tuturdu. Düz sə	642	2501	Axtarılacaq söz Axtar	də : 338 📃
Heyi kəsilmiş yorğun goca çox arıg idi; peysərini dərin gırışlar örtmüş, gonu	Cümlələrin savı	Dördhecalı sözlərin sayı		qoca : 336
Dənizdən ağır, nataraz balıqları dartıb çıxarmaqdan kəndir əllərini kəsib çat	1964	1600	Dil seçimi	da : 275
Santyaqo, – deyə oğlan qayığı sahildə yerbəyer edib yoxuşla qəsəbəyə q Balıq tutmağın bütün sirlərini ona övrətdivi ücün oğlan gocanı cox sevirdi.	Sözlərin savı		<ul> <li>Azərbaycan</li> </ul>	ki : 251
Yox, bala, – qoca razilaşmadı, – indiki yerin yaxşıdır, bəxtin qətirirsə, elə c		Beşhecalı sözlərin sayı	<b>.</b>	bu : 227 o : 190
Bir dəfə sən səksən yeddi gün hər səhər dənizə getdin, amma bir dənə də	21468	528	🔿 İngilis	balig : 178
Yadımdadır, – qoca onun sözünü təsdiq etdi, – bilirəm ki, yanımdan öz xoş Məni atam vadar etdi, – oğlan özünü təmizə çıxartmağa çalışdı, – mən həl;	Hecaların sayı	Altıhecalı sözlərin sayı	🔿 Rus	və : 164
Doğrudur, – qoca dilləndi, – çox yaxşı iş tutmusan, başqa cür ola da bilmə	52491	75	O Türk	nə : 140
Atam, nədənsə, sizin bəxtinizə o qədər də inanmır.	Hərflərin savı	Yeddi və daha cox hecalı sözlərin sav		cox : 130
Amma biz inanırıq, elə deyil? Əlbəttə, elədir. İstəvirsən "Terras"a qedib bir az pivə icək, sevləri sonra q	120640	20		heç : 124
Nə deyirəm ki?! İçək deyirsən, içək! Balıqçı balıqçını gonag eləyər də.	Samitlərin savı	Cümlələrin orta uzunluğu(sözlərlə)	Sözlərin sıralanması	sonra : 121
Onlar restorana gəlib oturdular. İçəridə çoxlu balıqçı vardı; qocanı görəndi			<ul> <li>Tezliyə görə</li> </ul>	elə : 114
Külək şərqdən əsəndə balıq zavodundan üfunət iyi gəlirdi. Bu gün külək sə Santyago – oğlan dedi.	68149	10,93	🔿 Əlifbaya görə	onu : 114
Hə, nədir? – Ooca piyə stəkanını əlində tutub dərin fikrə getmişdi, keçmişlə	Simvolların sayı(boşluqlu)	Cümlələrin orta uzunluğu(hecalarla)	O Olitbaya gore	idi : 114
İcazə ver, gedib səninçün sabaha bir neçə sardina tutum.	26998	26,73		kimi : 111
Yox! Lazım deyil. Sən get beysbol oyna. Mən hələ özüm avar çəkə bilirəm. Yox, gedəcəyəm. Bir halda ki səninlə balığa gedə bilmirəm, goy, hec olmas	Simvolların sayı(boşluqsuz)	Sözlərin orta uzunluğu(simvollarla)	Oxunabilirlik Formulları	mən : 106
Məni piyəyə gonag etdivin ücün cox sağ ol, masallah, daha yekə oğlansar	6167	5.62	Flesch Reading Ease	amma : 95 ilə : 93
Məni birinci dəfə dənizə aparanda neçə yaşım vardı?			-11,11	indi : 92
Beş yaşında idin. Az qalmışdı dənizə düşüb boğulasan. Balığı tutub qayığa Əlbəttə, vadımdadır. Yaman qroınırdı, guvruğu ilə elə vurdu ki, qavığın ot.	Sual işarələrinin sayı	Sözlərin orta uzunluğu(hecalarla)	Məlum devil	aədər : 91
Doğrudanmı, yadında belə yaxşı qalıb, ya mən sonralar nəql edəndə eşitm	145	2,45	Məlum deyli	onun : 87
Səninlə dənizə çıxdığım birinci gündən bəri olub-keçən hər şey yadımdadır.	Nida işarələrinin sayı	Çətin cümlələrin sayı		devə : 87
Qoca günün altında qalmaqdan qan çəkmiş gözləriylə oğlanı oxşadı; onun l Doğma oğlum olsavdırı, hec nəvə fikir verməvib, riskə gedər, səni özümlə (	93	1359	Elesch Grade Level	hər: 85
Sardina tutmača icaze vermirsen? Tilova taxilasi vemin de verini bilirem. Di	Birhecalı sözlərin savı	1., 2., 3. səxs əvəzlikərinin savı	17.52	kəndiri : 85
Səhər apardığım yem olduğu kimi qalır. Qutuda duzun içinə qoymuşam.	262	286	17,52	gayığın : 83
Qoy gedim, dörd dənə təzəsini gətirim.				yaxşı: 79
Onda bir dənə gətir, – deyə qoca razılaşdı.	İkihecalı sözlərin sayı	Fərqli sözlərin sayı		balığın : 79
۲ 📄 ۲	1413	6400		az : 74 👻
D:\Kitablar\Dissertasiya\Dersliklerin analizi\Kitabxana\En\Ernest Hemingway.`	Aç	Hesabla		Sözlərin tezliyi

Figure 2. Screenshots of "Text Analysis" software

Name of the source	Number of words	Number of syllables	Number of syllables in words	Number of consonants in the words	Number of multisyllabic words
English-Russian dictionary	41977	124518	2.97	4.56	13495
Explanatory dictionary of Azerbaijani language	48457	153443	3.17	4.72	32830

Comparative characteristics of the English and Azerbaijani words

Evidently, the average words length in English is 2.97 syllables, while in Azerbaijani this figure is equal to 3.17. Thus, the coefficient related to the average word length in Flesch formula should be corrected 1.07 times. Moreover, many words included into the "Explanatory Dictionary of the Azerbaijani language" multi-syllabic, i.e., three or more syllabic words make up 68% of the total, while this figure is 32% for English.

# 5. Statistical analysis of different texts in the Azerbaijani language

As mentioned above, since the Azerbaijani is an agglutinative language, the values calculated from the spelling dictionary related to words cannot be taken as a basis. More precise values are obtained based on the statistical analysis of different texts. In this study, it is proposed to use the following methodology: first, statistical indices of different texts in the Azerbaijani and their English originals, including the coefficient of the values of the needed indices of both languages are calculated. Then, it is necessary to calculate the average values for these indicators and to determine at what correlation the respective coefficients in the Flesch formula should be corrected. To ensure the high quality of the texts in both languages in terms of content and style, some English literary samples and their translations into Azerbaijani will be primarily used. However, as literary works and their translations depend largely on the style of the writer and interpreter, the academic texts of different contents and their English translations taken from the portal *azerbaijan.az* and the official website of the President of the Republic of Azerbaijan (*www.president.az*) will be analyzed similarly. In order to make the study more detailed, the statistical indices of the English texts and their Azerbaijani translations will also be taken into consideration.

The applications from *http://countwordsworth.com and http://www.wordcalc.com* will be used for the analysis of the English texts, and the "Text Analysis" for the analysis of the Azerbaijani texts, which is designed specifically for this research.

Electronic English literature is taken from *pdbooks.ca/books/english/, www.fullbooks.com* and *http://etc.usf.edu/lit2go/*. Their electronic Azerbaijani translations are taken from the publishing houses "Altun Book", "East-West", "Baku" and *www.translit.az*.

"Text Analysis" calculates the following quantitative characteristics of the texts:

- number of paragraphs, sentences, syllables, letters, consonants, characters, question marks, and exclamation marks;
- number of words with one, two, three, four, five, six, seven, and more syllables;
- average sentences length (by words), average sentences length (by syllables);
- average words length (by symbols), average words length (by syllables);
- number of pronouns of the first, second and third persons;
- number of distinct words.

In this case, the following facts are taken into consideration:

- 1. The sequence of characters (letters, figures, special characters) that do not contain spaces and punctuation marks is taken as a *word* (e.g. readability, biography, UN, 1962).
- 2. The number of *syllables* in the words is determined by the number of vowels.
- 3. A *sentence* is a set of characters that start with capital letter and end with a dot, exclamation or question mark.

Table 6 illustrates the quantitative characteristics of the original texts of some works (or fragments) by Mark Twain, Jack London, Herbert Wales, Ernest Hemingway, John Galswarthy and other prominent representatives of the English literature and their Azerbaijani translations. As it is seen from this table, the length of words in English by syllables is shorter than the length of the words in Azerbaijani. Thus, the average length of words in English is  $\bar{x} = 1.27$  syllable (minimal length –  $x_{min} = 1.15$ , maximum length–  $x_{max} = 1.36$  syllable, and variance –  $\sigma^2 = 0.005$ ). The values of their Azerbaijani translations are as follows: average words length –  $\bar{x}_{max} = 2.45$  syllables, minimal words length –  $x_{min} = 2.23$  syllables, maximal words length –  $x_{max} = 2.58$ , and variance –  $\sigma^2 = 0.01$ .

Dispersion\_words\_length<sub>eng</sub> =  $\frac{1}{n}\sum_{i=1}^{n}(x_i - \bar{x})^2 = 0.005.$ 

 $Dispersion\_words\_length_{aze} = 0.01.$ 

The 8<sup>th</sup> column of the table calculates the following ratio for each work:

Average number of words in sentence (English text) Average number of words in sentence (Azerbaijani translation)

On the one hand, the number of words in a sentence is related to the syntactic features of the language, and to the style of the writer and translator on the other. Therefore, this figure significantly differs in separate literary works. As can be seen from the table, the variation by the number of words sentence is between 0.62 and 0.88, hence, English sentences are approximately 0.72 times longer than the Azerbaijani sentences, while the variance and standard deviation are 0.0059 and 0.0768, respectively:

Range of deviation:  $R = x_{max} - x_{min} = 0.88 - 0.62 = 0.26$ Sample mean:  $\bar{x} = \frac{1}{n} \sum_{i=1}^{n} x_i = 0.72$ Variance:  $\sigma^2 = \frac{1}{n} \sum_{i=1}^{n} (x_i - \bar{x})^2 = 0.0059$ Standard deviation:  $\sigma = 0.0768$ 

The 9<sup>th</sup> column of the table calculates the following ratio for each work:

Average number of syllables in words (English text) Average number of syllables in words (Azerbaijani translation)

These numerical values indicate that the average number of syllables in English words is 1.93 times smaller than the respective indicators in the Azerbaijani texts. According to these values, the variation ranges from 1.82 to 2.04, whereas the variance and standard deviation are 0.0076 and 0.0872, respectively.

These texts, which are statically analyzed, are fictions. Next, several examples of academic (scientific) works are analyzed in the same way (table 6 \*).

Comparison of the quantitative characteristics of the identical literary samples in English and
Azorbaijani

	Azerbaijani										
	Names of fictions	Sentences number	Words number	Syllables number	Average sentence length ASL (word)	Average word length AWL (syllable)	ASL / AWL <sub>aze</sub>	ASL <sub>eng</sub> / AWL <sub>aze</sub>			
1	2	3	4	5	6	7	8	9			
	Ernest Hemingway. Nobody Ever Dies (1939)	540	5264	7063	9.75	1.34	0.67	1.84			
1	Ernest Heminquey. <b>Heç kim</b> <b>heç vaxt ölmür</b> (translated by: Kamran Nazirli)	594	3865	9489	6.51	2.46					
2	Gabriel García Marquez. Monologue of Isabel Watching It Rain in Macondo (1955)	178	2902	3529	16.30	1.22	0.72	2.04			
2	Qabriel Qarsia Markes. İsabel Makondada yağışa baxır (translated by: Natig Safarov)	157	1847	4602	11.76	2.49					
0*	Mark Twain. <b>The</b> Adventures of Tom Sawyer (1876)	142	1946	2371	13.70	1.22	0.72	1.83			
3*	Mark Tven. <b>Tom Soyerin</b> <b>macəraları</b> . (translated by: Shafiga Aghayeva)	158	1549	3460	9.80	2.23					
	John Galsworthy. <b>Beyond</b> (1917)	352	7119	9001	20.22	1.26	0.76	2.02			
4*	Con Qolsuorsi. <b>Ölümdən</b> <b>güclü</b> (translated by: Aslan Guliyev)	366	5566	14199	15.27	2.54					
5	Herbert Wells. <b>The</b> <b>Crystal Egg</b> (1897) Herbert Uels. <b>Büllur</b>	301 346	6878 4889	9324 12603	22.85	1.36 2.58	0.62	1.90			
	yumurta Jack London. Grit of	362	5675	7428	15.68	1.31	0.69	1.82			
6	Women (1900) Cek London. Qadın cəsarəti (translated by: Sevda Abuzarli)	400	4344	10337	10.86	2.38					
	John Steinbeck. <b>The</b> <b>Chrysanthemums</b> (1937)	448	4220	5742	9.42	1.36	0.88	1.87			
7	Con Steynbek. Xrizantemlər (translated by: Ramiz Abbasli)	369	3077	7743	8.34	2.52					
	William Somerset Maugham. <b>Louise</b> (1969)	149	2118	2437	14.21	1.15	0.77	2.03			
8	Uilyam Somerset Moyem. <b>Luiza</b> (translated by: Kamran Nazirli)	196	2158	5040	11.01	2.34					
	Agatha Christie. <b>Murder on</b> <b>the Orient Express</b> (1934)	334	4737	6047	14.18	1.28	0.63	1.99			
9*	Aqata Kristi. <b>Şərq</b> <b>ekspessində qətl</b> (translated by: Parviz Jabrayil)	425	3795	9683	8.93	2.55					
	Oscar Wilde. <b>The Picture</b> of Dorian Gray (1890)	363	4950	6097	13.63	1.23	0.76	1.93			
10*	Oskar Uayld. <b>Dorian</b> <b>Qreyin portreti</b> (translated by: Kamran Nazirli)	422	4369	10414	10.35	2.38					
	Total						0.75	1.00			
						average variance	<b>0.72</b> 0.0059	1.93 0.0076			
						min	0.62	1.82			
						max	0.88	2.04			

#### Table 6 \*

	Text	Sentences number	Words number	Syllables number	Average sentence length ASL (word)	Average word length AWL (syllable)	ASL / AWL <sub>aze</sub>	ASL <sub>eng</sub> / AWL <sub>aze</sub>
1	2	3	4	5	6	7	8	9
1	Azerbaijan (president.az)	40	840	1405	21.00	1.67	0.82	1.77
1	Azərbaycan	40	691	2047	17.28	2.96		
2	Karabakh (president.az)	160	3650	5812	22.81	1.59	0.78	1.72
2	Qarabağ	160	2844	7788	17.78	2.74		
3	Bloody Memories ( <i>president.az</i> )	382	8734	14542	22.86	1.66	0.76	1.72
	Qanlı yaddaş	382	6595	18824	17.26	2.85		
4	History of Military in Azerbaijan ( <i>azerbaijan.az</i> )	90	2148	3736	23.87	1.74	0.82	1.63
	Azərbaycanın hərb tarixi	105	2058	5816	19.60	2.83		
5	Sport History in Azerbaijan ( <i>azerbaijan.az</i> )	237	3949	6334	16.66	1.60	0.88	1.77
	Azərbaycanın idman tarixi	235	3450	9750	14.68	2.83		
6	Tourism Policy ( <i>azerbaijan.az</i> )	91	2533	4286	27.84	1.69	0.88	1.77
	Turizm siyasəti	86	2102	6281	24.44	2.99		
7	Nakhchivan Autonomous Republic ( <i>azerbaijan.az</i> )	179	3225	4946	18.02	1.53	0.80	1.76
/	Naxçıvan Muxtar Respublikası	169	2441	6582	14.44	2.70		
8	Public Health System in Azerbaijan ( <i>azerbaijan.az</i> )	37	954	1690	25.78	1.77	1.03	1.76
	Azərbaycanda səhiyyə	33	875	2733	26.52	3.12		
9	Science of Azerbaijan ( <i>azerbaijan.az</i> )	133	3045	5941	22.89	1.95	0.88	1.59
	Azərbaycan elmi	130	2610	8104	20.08	3.10		
10	Azerbaijani Diaspora (azerbaijan.az)	76	1643	2966	21.62	1.80	1.02	1.68
	Azərbaycan diasporu	67	1482	4475	22.12	3.02		
	Total							
	10001	1	1		1	average	0.87	1.72
						variance	0.0087	0.0041
						min	0.76	1.59
						max	1.03	1.77

#### Comparison of the quantitative characteristics of the identical academic text samples in English and Azerbaijani

Another statistical text analysis is as follows (Table 6 \*\*).

Table 6 \*\*

Comparison of quantitative characteristics of separate sentences in English and their Azerbaijani translation

	Sentences	Words	Syllables	Average	Average word	ASL	ASLeng
Text	number	number	number	sentence	length AWL	/	/
Text				length ASL	(syllable)	AWLaze	AWLaze
				(word)			
Separate sentences in	208	2312	2636	11.11	1.14	0.73	2.09
English							
Azerbaijani translations of	208	1682	4009	8.09	2.38		
respective sentences							

# 6. Flesh formula for the texts in Azerbaijani

If we deduct the average price for the results obtained from these three types of text (Table 6, 6 \* and 6 \*\*):

 $\frac{Average number of words in sentence (English text)}{Average number of words in sentence (Azerbaijani translation)} = \frac{0.72 + 0.87 + 0.73}{3} = 0.77$   $\frac{Average number of syllables in words (English text)}{Average number of syllables in words (Azerbaijani translation)} = \frac{1.93 + 1.72 + 2.09}{3} = 1.91$ 

Thus, in Flesch readability formula (1), the coefficient of the average sentence length (S) should be corrected 0.77 times, and the coefficient of the average word length (W) - 1.91 times. Then, the *Flesch readability formula for the Azerbaijani texts* will be as follows:

$$\mathbf{K} = 206.835 - (1.318 \times \mathbf{S}) - (44.3 \times \mathbf{W}), \tag{2}$$

where, K is an indicator of the text readability, S –average sentence length, and W average number of syllables in the word.

Next, if the readability value in different estimates of the average sentence length and the average word length is calculated by the formula (2), Table 4 will be as below (Table 7).

The readability values of the text samples of the fictions in both languages given in Table 6 are calculated and compared using the abovementioned formulas (1) and (2) (Table 8). As a result, the complexity of the original and translation texts is almost identical (correlation coefficient - 0.722).

Table 7.

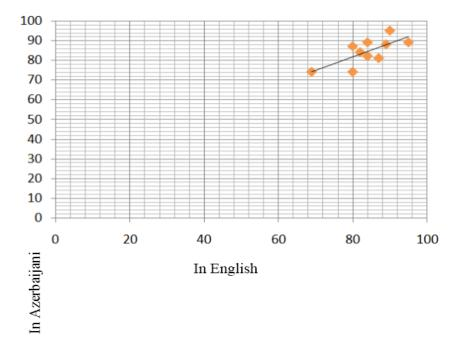
Dependence of readability coefficient on the number of words and syllables in Flesch formula adapted for texts in Azerbaijani

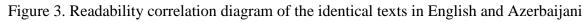
•			Nur	nber of w	vords in a	sentence	e (S)		
(M)		4	5	6	7	8	9	10	11
word	2.1	109	107	106	105	103	102	101	99
	2.2	104	103	101	100	99	98	96	95
in a	2.3	100	98	97	96	94	93	92	90
les	2.4	95	94	93	91	90	89	87	86
syllables	2.5	91	89	88	87	86	84	83	82
	2.6	86	85	84	82	81	80	78	77
r of	2.7	82	81	79	78	77	75	74	73
nbe	2.8	78	76	75	74	72	71	70	68
Number	2.9	75	72	70	69	68	67	65	64
<b>A</b>	3	69	67	66	65	63	62	61	59

	Names of fictions	Flesch formula readability coefficient – K (English)	Flesch formula readability coefficient – K (Azeri)	Difference
1.	Ernest Hemingway. Nobody	84	89	5
	Ever Dies	04	89	
2.	Gabriel García Marquez. Monologue of Isabel			6
	Watching It Rain in Macondo	87	81	
3.	Mark Twain. The Adventures of Tom Sawyer	90	95	5
4.	John Galsworthy. Beyond	80	74	6
5.	Herbert Wells. The Crystal Egg	69	74	5
6.	Jack London. Grit of Women	80	87	7
7.	John Steinbeck. The Chrysanthemums	82	84	2
8.	William Somerset Maugham. Louise	95	89	6
9.	Agatha Christie. Murder on the Orient Express	84	82	2
10.	Oscar Wilde. The Picture of Dorian Gray	89	88	1
	Correlation	0.722		

Comparison of Flesch formula values of readability of the identical texts in English and Azerbaijani

The correlation diagram of the readability of the identical texts in English and Azerbaijani is given in Figure 3.





# 7. Conclusion

Figure 3 showed that the correlation between the texts in English and the readability of their Azerbaijani translations was positive. This indicated that the coefficients in Flesch readability formula are correctly correlated. Thus, the formula (2) and Table 3 can be used to define the complexity of the texts in the Azerbaijani language.

# References

- 1. Abdullayev A.S. The history of teaching the Azerbaijani language. Baku: Maarif, 1966.
- 2. Sadigov I.C. The complexity of texts and evaluation ways. Express-information. Information society series, Baku: "Information Technologies" publishing house, 2012, 72 p.
- 3. DuBay W.H. The Principles of Readability Costa Mesa, California: Impact Information, 2004.
- 4. Klare G.R. The measurement of readability. Ames: Iowa State University Press, 1963.
- 5. Hargis G., Hernandez A.K., Hughes P., Ramaker J., Rouiller S., Wilde E. Developing quality technical information: A handbook for writers and editors. Upper Saddle River, NJ: Prentice Hall, 1998.
- 6. McLaughlin G.H. SMOG grading a new readability formula // Journal of reading, 1969, vol.12, no.8, 639–646.
- 7. Dale E., Chall J.S. The concept of readability. Elementary English, 1949, 26: 23.
- 8. Oborneva I.V. Automation of the evaluation of the quality of text perception // Bulletin of the Moscow City Pedagogical University, 2005.
- 9. Muller V.K. English-Russian Dictionary, Moscow: Russian Language, 1995.
- 10. Explanatory dictionary of the Azerbaijani language. Four volumes, Baku: Sharg-Garb, 2006.